# N400 incongruity effect in an episodic memory task reveals different strategies for handling irrelevant contextual information for Japanese than European Canadians

Takahiko Masuda<sup>1</sup>, Matthew J. Russell<sup>1</sup>, Yvonne Y. Chen<sup>2</sup>, Koichi Hioki<sup>3</sup>, and Jeremy B. Caplan<sup>1,2</sup>

<sup>1</sup>Psychology Department, University of Alberta, Edmonton, AB, Canada <sup>2</sup>Centre for Neuroscience, University of Alberta, Edmonton, AB, Canada

<sup>3</sup>Graduate School of Business Administration, Kobe University, Kobe, Japan

East Asians/Asian Americans show a greater N400 effect due to semantic incongruity between foreground objects and background contexts than European Americans (Goto, Ando, Huang, Yee, & Lewis, 2010). Using analytic attention instructions, we asked Japanese and European Canadians to judge, and later, remember, target animals that were paired with task-irrelevant original (congruent), or novel (incongruent) contexts. We asked: (1) whether the N400 also shows an episodic incongruity effect, due to retrieved contexts conflicting with later-shown novel contexts; and (2) whether the incongruity effect would be more related to performance for Japanese, who have been shown to have more difficulty ignoring such contextual information. Both groups exhibited episodic incongruity effects on the N400, with Japanese showing more typical N400 topographies. However, incongruent-trial accuracy was related to reduction of N400s only for the Japanese. Thus, we found that the N400 can reflect episodic incongruity which poses a greater challenge to Japanese than European Canadians.

Keywords: Culture; Attention; N400; Episodic memory; Congruency effect; ERP.

A plethora of cultural-psychology research has reported fundamental cultural differences in thinking styles between East Asians and North Americans. For example, East Asians tend to view the world holistically, seeing the world as a complex web of phenomena, where everything is interrelated, whereas North Americans tend to view the world analytically, as separate, discrete phenomena (Nisbett, 2003). One facet of these differential patterns of thinking is differing levels of attention towards context. East Asians, as holistic thinkers, are more likely than North Americans, as analytical thinkers, to be sensitive to context (Nisbett & Masuda, 2003; Nisbett & Miyamoto, 2005; Nisbett, Peng, Choi, & Norenzayan, 2001). These findings are quite robust, with East Asians being more likely than their North American counterparts to attend to context during memory tasks, whether task-relevant or not (Chua, Boland, & Nisbett, 2005; Masuda & Nisbett, 2001), change-(Masuda & Nisbett, detection tasks  $2006 \cdot$ Miyamoto, Nisbett, & Masuda, 2006), the frame and line task (Kitayama, Duffy, Kawamura, & Larsen,

Correspondence should be addressed to: Takahiko Masuda, P355, Department of Psychology, University of Alberta, Biological Sciences Building, Edmonton, Alberta, T6W0B1, Canada. E-mail: tmasuda@ualberta.ca

This research was supported in part by SSHRC Standard Research Grants [410-2010-0720], awarded to the first author; Natural Science and Engineering Research Council of Canada grant [rgpin #341662]; and Alberta Ingenuity Fund [grant #200800568] awarded to the last author. We thank Taeeun Ahn, Nathan Bartlett, Claudia Gasior, Dayna Leskiw, Julia Russell, and Sawa Senzaki, from the Culture and Cognition Laboratory at the Department of Psychology, University of Alberta, for their assistance.

2003), the rod and frame task (Ji, Peng, & Nisbett, 2000), facial-expression judgments (Masuda et al., 2008; Masuda, Wang, Ishii, & Ito, 2012), production of photographs and drawings (Masuda, Gonzalez, Kwan, & Nisbett, 2008), poster and website design (Wang, Masuda, Ito, & Rashid, 2012), and even when choosing self-portraits for Facebook (Huang & Park, 2012). The systematic nature of these findings suggests that cultural variations in the perception of context are deeply rooted and may affect quite basic cognitive processes.<sup>1</sup>

Functional magnetic resonance imaging (fMRI) findings (Goh et al., 2007; Gutchess, Welsh, Boduroglu, & Park, 2006; Hedden, Ketay, Aron, Markus, & Gabrieli, 2008) and event-related potential (ERP) findings (e.g., Lewis, Goto, & Kong, 2008), have further supported this notion, accumulating evidence that basic processes are affected by culture in various realms at the neurophysiological level. One of the robust findings in this line of research focuses on N400 activity. The N400 is an ERP with a negative-going deflection that is maximal near electrode Cz around 400 ms following stimulus onset. This deflection is related to processing semantic relationships, and in particular, responds greater to incongruent and unexpected semantic events (Kutas & Federmeier, 2011).

Researchers have built upon these findings to investigate culture-related target-context semantic relationships, in both the visual and auditory modalities (Goto et al., 2010; Goto, Yee, Lowenberg, & Lewis, 2013; Ishii, Kobayashi, & Kitayama, 2010; Na & Kitayama, 2011). Goto et al. (2010) compared semantic congruence versus incongruence between object and background images (e.g., a crab superimposed on a beach versus a crab superimposed on a parking lot, respectively). Asian Americans produced a greater N400 amplitude during incongruent than congruent trials; however, no such incongruity effect on the N400 was found for European Americans. Similarly, Goto et al. (2013) examined the N400 magnitude between Asian Americans' and European Americans' responses to combinations of emotional facial expressions (happy versus sad) and

affective scenes (positive versus negative). Stimuli were congruent (e.g., happy face with positive scene) or incongruent (e.g., happy face with negative scene). Asian Americans showed a greater N400 to incongruent than to congruent trials, but again, no such incongruity effect was observed among European Americans. These findings support the notion that people influenced by East Asian cultural traditions are more sensitive to the relationships between foreground objects and backgrounds (contexts) due to their holistic nature of attention. whereas those more influenced by North American cultural traditions are better at attending to foreground objects, and less affected by contextual background information due to their analytic nature of attention.

With these findings in mind, we first postulated that beyond using the N400 to detect incongruity with semantic information, the N400 might also be viable for revealing conflict between expected and observed contextual information in an episodic memory task. Modeling our task after Masuda and Nisbett's (2001) episodic memory task, that pairs foreground images of animals with task-irrelevant naturalistic backgrounds, we sought to use the N400 to test how European Canadian versus Japanese participants handle irrelevant contextual information while trying to recognize foreground target items. In an attempt to disentangle cultural variation in neural processes from those of spontaneous attention strategies, we provided participants with analytic attention instructions, where we told them to focus on remembering foreground animals for a later memory task. A prior study using similar methods, but with holistic attention instructions and no cultural comparisons (Tsivilis, Otten, & Rugg, 2001), did not directly test for the presence of this kind of N400 result, so it was unclear whether the N400 could be found in our task.

Our first hypothesis was that the N400 could also be used to show incongruity effects in our episodic memory task, due to retrieval of prior learned associations of task-irrelevant contextual information. This effect would be seen as an N400 greater in magnitude when background images are incongruent with the prior learned backgrounds than when they are congruent with learned backgrounds, even when semantic congruency is controlled. Because our analytic instructions were expected to minimize differences in behavioral measures between cultures, we expected the N400 effect to replicate for both groups. However, due to differences in spontaneous attention styles, we expected that the N400 incongruity effect would be more coupled with task performance for the Japanese than the European Canadians.

<sup>&</sup>lt;sup>1</sup>Applying the definition of culture shared by many researchers (e.g., Bruner, 1990; Miller, 1999; Shweder, 1991), and sampling criterion used in previous research (Masuda & Nisbett, 2001), we define culture as a meaning system shared by people in a given society. We focused on European Canadians in Canada and Japanese in Japan, assuming that they represent dominant members of the respective culture groups, who share meaning systems (Analytic versus Holistic), nationality (Canada versus Japan), ethnic background (European descendent Canadians versus Japanese), and linguistic community (English versus Japanese).

#### **Participants**

European Canadian (N = 38) and Japanese international and visiting (N = 34) students participated in our study. Of these, seven European and 13 Japanese data sets were excluded due to equipment failure or data collection problems and three Japanese data sets were excluded due to insufficient numbers of trials in target conditions. This left 31 European Canadians (15 Male, 16 Female; Ages  $19.6 \pm 2.4$ , range = 18–30 years) and 18 Japanese (five Male, 13 Female; Ages  $19.7 \pm 1.1$ , range = 18-23 years) participants.<sup>2</sup> Canadian participants earned partial course credit, and Japanese participants received an honorarium for their participation. Both written and oral instruction was provided in English for both groups. For Japanese participants. Japanese instruction was provided as needed, with key points always reinforced in Japanese. Practice trials ensured that all participants understood the instructions. The research for this paper was approved by the Research Ethics Office, University of Alberta, Canada.

# **Materials**

We modified Masuda and Nisbett's (2001) original stimuli by increasing image quality and by increasing the image pool. In total, we presented 36 images of unique animals paired with unique backgrounds in the study phase: Animal evaluation task and 72 images of animals paired with varying backgrounds in the test phase. Of the test images 18 were previously seen animals with their original backgrounds (congruent), 18 were previously studied animals with novel backgrounds (incongruent), 18 were novel animals with previously studied backgrounds, and 18 were novel animals paired with novel backgrounds (see Figure 1). As Masuda and Nisbett's (2001) study only found Condition X Culture interactions between the congruent and incongruent conditions, we limit our analyses to those two conditions.

# Procedure

The session took place in an electrically shielded, sound-attenuated chamber. Differing from the original Masuda and Nisbett (2001) task, in which attention was undirected, participants were given analytic attention instructions in this experiment.

#### Study phase: Animal evaluation task

Each participant had three practice trials (excluded from analyses) followed by 36 experimental trials. Each trial began with a fixation that was jittered with a uniform-random interval between 1500–2000 ms, followed by an animal–background image, presented for 5000 ms. Both animals and backgrounds were drawn at random without replacement from the image pools. Participants then rated how much they liked each animal. The rating task was an orienting task to ensure continual attention to the images throughout the trials and was excluded from analyses. For this task, participants were instructed to focus on the animal and ignore the background for the duration of trials.

#### Distractor phase

The study phase was followed by a two-minutelong distractor task involving simple computation.

#### Test phase

Participants were then given a recognition-memory task, six practice trials (excluded from analyses) and 72 experimental trials (as described in the Materials Section), were presented pseudo-randomly. Each trial began with a fixation that was jittered with a uniformrandom interval between 1500–2000 ms followed by the target image which remained on the screen until a response was made. Participants were told to judge whether they had seen the animal before without taking into account its background and were encouraged to respond as accurately and quickly as possible (see Figures 1 and 2).

# Electroencephalography (EEG) recording and analyses

EEG was recorded using a high-density 256-channel Geodesic Sensor Net (Electrical Geodesics Inc., Eugene, OR, 2009), amplified at a gain of 1000 and sampled at 250 Hz. Impedances were kept below 50 k $\Omega$ . EEG was initially referenced to the vertex electrode (Cz) but digitally average re-referenced. Data were analyzed by custom MATLAB scripts in conjunction with the open-source EEGLAB 7.14 toolbox (Delorme & Makeig, 2004). Signal was digitally bandpass filtered between 0.5–30 Hz. Artifacts were corrected via Independent Component Analysis. Trials for which

<sup>&</sup>lt;sup>2</sup>Reported statistics correct for the mismatched sample sizes in European Canadian and Japanese groups. Further analyses, comparing a randomly chosen European Canadian subset of 18 participants to the Japanese group, did not show a different pattern from the reported statistics.




Figure 1. (a) Example study phase image and respective test phase images for this image, for the analyzed condition (b) congruent and (c) incongruent images, and the unanalyzed condition (d) novel animal on studied background and (e) novel animal on novel background images.

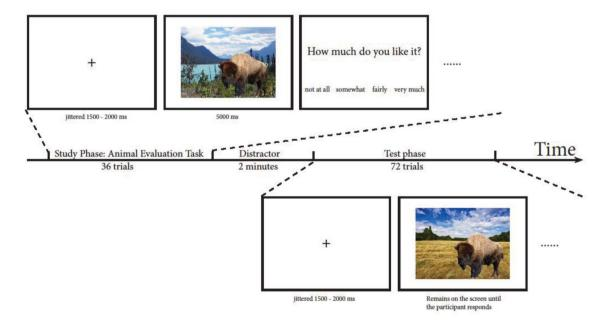


Figure 2. Time diagram of the experiment showing the three consecutive phases. The study phase: Animal evaluation task, the distractor task, and the test phase.

 TABLE 1

 Mean (standard error) accuracy and response time (left) and N400 voltage in the 300–500 ms time window (right) as functions of culture and condition

	Accuracy (%)		RT (ms)			Mean N400 Voltage (µV)	
Culture	Congruent	Incongruent	Congruent	Incongruent	Culture	Congruent	Incongruent
Japanese	83.9 (2.97)	72.5 (2.31)	1630 (132)	1910 (156)	Japanese	-1.36 (.40)	-1.93 (.33)
European Canadians	89.4 (1.77)	75.8 (2.31)	1500 (96)	1860 (156)	European Canadians	-1.55 (.26)	-1.96 (.29)
					Combined	-1.48 (.22)	-1.95 (.22)

voltage deviated more than 300  $\mu$ V from baseline were rejected. Participants with fewer than eight surviving accurate trials in either condition of interest were removed from the final analyses. Trials were referred to a 200-ms pre-stimulus baseline. The N400 was quantified at electrode Cz as mean voltage over the 300– 500 ms time window post-stimulus. Statistical analyses were carried out using MATLAB 7.7 and SPSS Statistics for PC 18.0.0.

# RESULTS

# **Behavior**

Accuracy and response time (RT) means are reported in Table 1. In a mixed 2 × 2 repeated-measures ANOVA with Accuracy as the measure, Culture as a between-subjects factors and Condition as a withinsubjects factor, a significant main effect of Condition, F(1, 47) = 39.02, p < .001, revealed higher accuracy in the congruent than incongruent condition (Congruent M = 87.4%, SD = 11.1, Incongruent M = 74.6%, SD = 11.8). The main effect of Culture and Culture X Condition interaction were not significant (p > .1).<sup>3</sup>

A second ANOVA with RT as the measure found a main effect of Condition, F(1, 47) = 28.79, p < .001,

with faster RTs for the congruent than incongruent condition (Congruent M = 1550 ms, SD = 544, Incongruent M = 1880 ms, SD = 796). As with Accuracy, the main effect of Culture and interaction were not significant (p > .1).

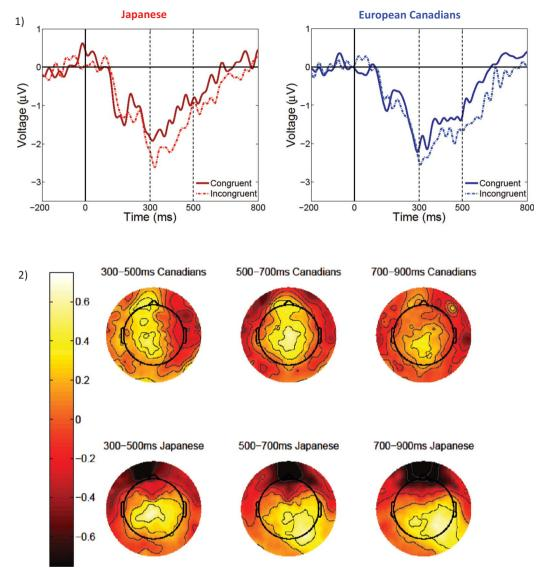
## Mean N400s

With mean N400 voltage as the measure, an ANOVA with the same design as that used for Accuracy and RT revealed a significant main effect of Condition, F (1, 47) = 9.62, p = .003, with the incongruent condition having a more negative (i.e., larger) N400 than the congruent condition. This is our predicted N400 incongruity effect due to a mismatch between the (presumably) retrieved context and the shown, novel-stimulus context. However, the main effect of Culture and interaction were non-significant (p > .1). Despite the interaction being non-significant, we broke down the condition effects by culture due to our a priori hypotheses, finding that N400 difference scores were slightly stronger for Japanese, t(17) = 3.84, p = .001, than for European Canadians, t(30) = 1.84, p = .076 (see Table 1 and Figure 1). Thus, although we lack sufficient sensitivity, this leaves open the possibility that Japanese participants have a greater N400 incongruity effect. The topography of the difference of the incongruence and congruence conditions (see Figure 3) is in line with N400 effects (Kutas & Federmeier, 2011) for Japanese participants, but for European Canadians, the topography suggests an additional, more anterior source, perhaps related to the FN400 found in recognition-memory studies (Rugg & Curran, 2007).

## Accuracy–N400 relationship

As different strategies might have been adopted by the two cultural groups to obtain high performance in the

<sup>&</sup>lt;sup>3</sup>We also computed d' and bias (C) values of old and new backgrounds, and applied 2 (Culture) X 2 (Background: Original versus New) ANOVAs to these values. The ANOVA of the d' values indicated a significant main effect of Condition, F(1, 47) = 5.56, p < .05, with higher accuracy in the old background condition (M = 1.88, SD = .50) than the new background condition (M = 1.68, SD = .44). The main effect of Culture was also significant, with European Canadians (M = 1.87, SD = .42) performing better than Japanese (M = 1.63, SD = .29). The Culture X Background interaction was not significant (p > .1). The ANOVA of the bias (C) values indicated only a significant main effect of background, F(1,47) = 31.63, p < .001, revealing that more conservative criteria are applied to the old background condition than to new background condition (Old-C M = .12, SD = .25, New-C M = -.14, SD = .26).



**Figure 3.** (1) Congruent and incongruent condition grand averaged ERP waveforms for Japanese (left) and European Canadians (right) at electrode Cz. Probe stimulus onset was at t = 0 ms, and the 200-ms pre-stimulus baseline is also shown. (2) Topographic spline maps showing the difference between congruence and incongruence conditions (incongruence minus congruence). For Japanese participants, this topography is quite consistent with previous N400 findings (Kutas & Federmeier, 2011), but for European Canadians, the posterior portion of the pattern (typical of N400 findings) appears weaker, and there may be an additional source, perhaps related to the recognition-memory FN400 (Rugg & Curran, 2007) in the earlier time windows.

task, we further tested what could be driving the N400 effects for the two groups, performing multiple regression analyses of accuracy and mean N400 voltages for the two cultures. Using a hierarchical linear regression model for the interaction of culture and accuracy on prediction of mean N400 voltages for the congruent condition, we found no significant interaction, b = .96, t(45) = .23, p = .82. Furthermore, the combined model, regressing the main effects of culture and mean N400 voltages on accuracy, was not significant. Applying the same analysis to the incongruent condition, there

was a significant interaction of culture, b = 11.12, t(45) = 2.70, p = .01. Probing the interaction with simple slopes (see Figure 4), we found that the interaction was primarily driven by the Japanese,  $R^2 = .348$ , b = 8.45, t(16) = 2.92, p = .01, although a trend was found for European Canadians,  $R^2 = .047$ , b = -2.673, t(29) = -1.19, p = .24. Whereas the Japanese participants had a fairly strong positive relationship between accuracy and mean voltage, the European Canadians had a weak negative relationship.

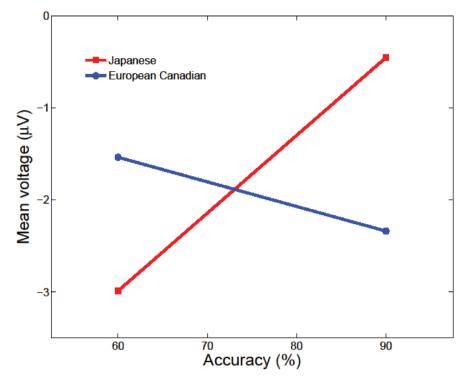


Figure 4. Simple slopes using accuracy to predict mean N400 voltage of the incongruent condition for Japanese and European Canadians.

## DISCUSSION

Masuda and Nisbett (2001) found an interaction between accuracy in the congruent and incongruent conditions between cultures, with Japanese showing stronger effects in the incongruent condition and even lower accuracy. Because our participants received analytic attention instructions, our participants showed no significant culture interactions in mean accuracy or RT. Both Japanese and European Canadians performed better when they judged images of previously viewed animals with their original backgrounds than when they judged images of previously viewed animals with novel backgrounds. Japanese and European Canadians' behavioral data suggest that the analytic attention instructions worked, removing significant cultural differences in mean performance. The analysis of mean N400 voltage supports this notion, showing a robust incongruity effect, with no interaction with culture.

Despite equivalent performance and N400 incongruity effects on average, individual variability revealed a striking difference between the ways in which each culture incorporated this episodic contextual incongruity into their recognition-memory judgments. In the incongruent condition, the Japanese participants had a strong positive relationship between accuracy and mean N400 voltage, signifying that they

performed better when the N400 was reduced in amplitude (i.e., less negative) whereas the European Canadians had a weak relationship in the opposite direction. Relating these findings to the prior work on cultural differences in attention, we suggest that both groups were attending to the target objects and ignoring the background images to the same degree on average, but likely in different ways. During the recognition test, participants may have covertly retrieved the previously presented context, and some more than others. In the incongruent condition, European Canadians may then have been able to keep the foreground and background information separate, and this may have prevented the mismatching retrieved context from interfering with the recognition judgment. Japanese participants, on the other hand, may have been less effective in ignoring retrieved prior contexts at test, and thus, the N400, explaining the amount of conflict between retrieved background and novel background, may explain variance for this group. Those Japanese participants who had a large N400 may have been subject to more confusing information on incongruent trials leading to lower accuracy, whereas Japanese participants who had a weaker N400 may have simply had less interference to resolve, making their task easier and their accuracy greater. Building upon previous findings (e.g., Goto et al., 2010, 2013; Ishii et al., 2010; Kutas & Federmeier, 2011), this study advances discussion of the viability of the N400 as a marker for cross-cultural neuroscience studies. Furthermore, as Japanese are more influenced by natural holistic tendencies, the ability to suppress these effects seems to be essential for increased accuracy in this kind of task.

While typical N400 incongruence effects are driven by semantic memory or pre-experimental knowledge, our findings suggest that expectation in an episodic memory task can produce similar effects. Tsivilis et al.'s (2001) study used similar methods. Their participants also studied foreground-background pairs, but were instructed to attend to both foreground and background images and devise narrative associations between them. Participants then had a surprise recognition-memory test for the foreground objects. It is not possible to directly compare their results with ours, as they did not report the critical comparison (between our congruent and incongruent conditions). The difference they did report, collapsing several different congruence and incongruence conditions together (300-500 ms) had a more anterior topography, resembling the recognition-memory FN400 (Rugg & Curran, 2007) and which may be related to the anterior effects visible in our European Canadian participants (see Figure 3). It is possible that Tsivilis et al. (2001) obtained a posterior N400 in the contrast between old objects with paired versus novel contexts and did not present it, in which case our finding would be in line with their data. Alternatively, a posterior N400 may not be present in their study, in which case we suggest that the nature of the instructions given in our study and Tsivilis et al.'s (2001) may be a crucial factor that differentiates their study from ours.

A strength of this study was the analytic instructions, which led to performance that was well matched between cultural groups, as well as a N400 measure that did not differ significantly between groups. Future research could be directed toward explaining cultural differences when Japanese and European Canadians are asked to take a holistic attention strategy, which is a strategy more dominant in East Asia, as well as when participants are not instructed. Also, as culturalrelated scales, such as self-construal orientation, have been related to brain response in previous neuroscientific studies (Goto et al., 2010, 2013; Ishii et al., 2010; Lewis et al., 2008; Na & Kitayama, 2011), those scales should also be targets of future studies.

In conclusion, our findings show that the N400 responds to episodic incongruence due to mismatches between covertly retrieved contextual information and newly presented contextual information, even when that contextual information is irrelevant to the task.

Although mean performance measures did not differ between cultures, this kind of incongruity is unrelated to European Canadians' accuracy on the task, but represents a critical source of interference for Japanese participants, and its suppression may be a major determinant of performance for these participants, perhaps due to their tendency to allocate attention more holistically. Current trends support continued reframing of theoretical frameworks defined in cognitive neuroscience within cultural contexts, allowing researchers to comprehensively examine to what extent findings are universally supported, and where cultural variations in cognition are observable.

# REFERENCES

- Bruner, J. S. (1990). Acts of meaning. Cambridge, MA: Harvard University Press.
- Chua, H. F., Boland, J. E., & Nisbett, R. E. (2005). Cultural variation in eye movements during scene perception. *Proceedings of the National Academy of Science*, 102 (35), 12629–12633.
- Delorme, A., & Makeig, S. (2004). EEGLAB: An open source toolbox for analysis of single-trial EEG dynamics. *Journal of Neuroscience Methods*, 134, 9–21.
- Goh, J. O., Chee, M. W., Tan, J. C., Venkatraman, V., Hebrank, A., Leshikar, E. D., ... Park, D. C. (2007). Age and culture modulate object processing and objectscene binding in the ventral visual area. *Cognitive*, *Affective & Behavioral Neueroscience*, 7, 44–52.
- Goto, S. G., Ando, Y., Huang, C., Yee, A., & Lewis, R. S. (2010). Cultural differences in the visual processing of meaning: Detecting incongruities between background and foreground objects using the N400. Social Cognitive and Affective Neuroscience, 5, 242–253.
- Goto, S. G., Yee, A., Lowenberg, K., & Lewis, R. S. (2013). Cultural differences in sensitivity to social context: Detecting affective incongruity using the N400. *Social Neuroscience*, 8, 63–74.
- Gutchess, A. H., Welsh, R. C., Boduroglu, A., & Park, D. C. (2006). Cultural differences in neural function associated with object processing. *Cognitive, Affective, & Behavioral Neuroscience*, 6, 102–109.
- Hedden, T., Ketay, S., Aron, A., Markus, H. R., & Gabrieli, J. D. E. (2008). Cultural influences on neural substrates of attentional control. *Psychological Science*, 19, 12–17.
- Huang, C. M., & Park, D. (2012). Cultural influence on Facebook photographs. *International Journal of Psychology*, 1–10. doi:10.1080/00207594.2011.649285
- Ishii, K., Kobayashi, Y., & Kitayama, S. (2010). Interdependence modulates the brain response to wordvoice incongruity. *Social Cognitive and Affective Neuroscience*, 5, 307–317.
- Ji, L. J., Peng, K. P., & Nisbett, R. E. (2000). Culture, control, and perception of relationships in the environment. *Journal of Personality and Social Psychology*, 78, 943–955.
- Kitayama, S., Duffy, S., Kawamura, T., & Larsen, J. T. (2003). A cultural look at new look. *Psychological Science*, 14, 201–206.

- Kutas, M., & Federmeier, K. (2011). Thirty years and counting: Finding meaning in the N400 component of the event-related brain potential (ERP). *Annual Review* of *Psychology*, 62, 1–27.
- Lewis, R. S., Goto, S. G., & Kong, L. (2008). Culture and context: East Asian American and European American differences in P3 event-related potentials. *Personality* and Social Psychology Bulletin, 34, 623–634.
- Masuda, T., Ellsworth, P. C., Mesquita, B., Leu, J., Tanida, S., & Van de Veerdonk, E. (2008). Placing the face in context: Cultural differences in the perception of facial emotion. *Journal of Personality and Social Psychology*, 94, 365–381.
- Masuda, T., Gonzalez, R., Kwan, L., & Nisbett, R. E. (2008). Culture and aesthetic preference: Comparing the attention to context of East Asians and European Americans. *Personality and Social Psychology Bulletin, 34*, 1260–1275.
- Masuda, T., & Nisbett, R. E. (2001). Attending holistically versus analytically: Comparing the context sensitivity of Japanese and Americans. *Journal of Personality and Social Psychology*, 81, 922–934.
- Masuda, T., & Nisbett, R. E. (2006). Culture and change blindness. *Cognitive Science*, 30, 381–399.
- Masuda, T., Wang, H., Ishii, K., & Ito, K. (2012). Do surrounding figures' emotions affect the judgment of target figure's emotion?: Comparing the patterns of attention between European-Canadians, Asian-Canadians, Asian international students, and Japanese using eye-trackers. Frontier in Integrative Neuroscience: The Impact of Emotion on Cognition, doi:10.3389/fnint.2012.00072
- Miller, J. G. (1999). Cultural psychology: Implications for basic psychological theory. *Psychological Science*, 10, 85–91.

- Miyamoto, Y., Nisbett, R. E., & Masuda, T. (2006). Culture and physical environment: Holistic versus analytic perceptual affordance. *Psychological Science*, 17, 113–119.
- Na, J., & Kitayama, S. (2011). Spontaneous trait inference is culture-specific: Behavioral and neural evidence. *Psychological Science*, 22, 1025–1032.
- Nisbett, R. E. (2003). The geography of thought: How Asians and Westerners think differently...and why. New York, NY: Free Press.
- Nisbett, R. E., & Masuda, T. (2003). Culture and point of view. Proceedings of the National Academy of Sciences of the United States of America, 100, 11163–11175.
- Nisbett, R. E., & Miyamoto, Y. (2005). The influence of culture: Holistic versus analytic perception. *Trends in Cognitive Science*, 9, 467–473.
- Nisbett, R. E., Peng, K. P., Choi, I., & Norenzayan, A. (2001). Culture and systems of thought: Holistic versus analytic cognition. *Psychological Review*, 108, 291–310.
- Rugg, M. D., & Curran, T. (2007). Event-related potentials and recognition memory. *Trends in Cognitive Sciences*, 11(6), 251–257.
- Shweder, R. A. (1991). Cultural psychology: What is it?. In R. A. Shweder (Ed.), *Thinking through cultures: Expeditions in cultural psychology* (pp. 73–110). Cambridge, MA: Harvard University Press.
- Tsivilis, D., Otten, L. J., & Rugg, M. D. (2001). Context effects on the neural correlates of recognition memory: An electrophysiological study. *Neuron*, 31, 497–505.
- Wang, H., Masuda, T., Ito, K., & Rashid, M. (2012). How much information? East Asian and North American cultural products and information search performance. *Personality and Social Psychology Bulletin, 38*, 1539– 1551.